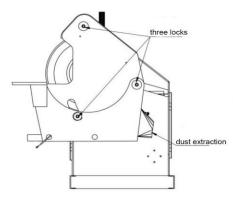
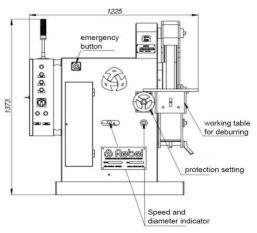
TECHNICAL INFORMATION

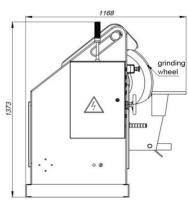
WHEEL GRINDING MACHINE

Model: 600RB60











Measures of grinding wheel

Height: 1.373mm Width: 1.225mm Length:1.168mm



Motor

WEG High Performance Power: 15 HP



Voltage / Electrical 200v I 380v or 440v 24v Command



Grinding wheel

Ø24" (609mm) Width: 50 or 60mm Hole: 8" (203.2mm) Cutting speed: 63 mts / sec. (speed variation with 3 stages)

Initial diameter to 500 I 1900 RPM From 500 to 400 I 2300 RPM From 400 to final I 2850 RPM



Approximate weight



Manufactured in accordance with the **Brazilian Association of Machinery and Equipment**

Packing

The machine is fixed on the pallet and wrapped in bubble wrap and closed with treated wood.



Loading

The equipment can be transported by forklift or pallet jack truck.



Equipment for deburring castings parts of different sizes and materials.



Safety

Automatic closing of the grinding wheel in case of breakage.

Auto shut-off and / or non-operation if any door is open.

Signal tower that indicates when the equipment is on (green) and or in emergency mode (blinking red).

Mushroom emergency button (spins loose).

General wrench with lock.

Network light.

Power button turns green and turns off / red.

Reset button.

Open door light sign.





